ST. LUKE'S CHURCH OF ENGLAND PRIMARY SCHOOL



Positive Mental Health Policy St Luke's Church of England Primary School

Date of Policy: 2023

Review Date: 2026

St Luke's is built on a core set of Christian values, where children feel happy and cared for. Here they find, love, joy, hope and peace.

John 13: 34-35 says, 'Love one another. As I have loved you... By this everyone will know that you are my disciples.'

So at St Luke's we aim to be disciples by:

Following in God's way

Learning day by day

Working with one another

Caring for each other.

'Following in God's way, Learning day by day, Working with one another, Caring for each other'

Policy Statement

Mental health is a state of well-being in which every individual realises his or her own potential, can cope with the normal stresses of life, can work productively and fruitfully, and is able to make a contribution to her or his community. (World Health Organization)

At our school, we aim to promote positive mental health for every member of our staff and pupils. We pursue this aim using both universal, whole school approaches and specialised, targeted approaches aimed at vulnerable students.

In addition to promoting positive mental health, we aim to recognise and respond to mental ill health. In an average classroom, three children will be suffering from a diagnosable

mental health issue. By developing and implementing practical, relevant and effective mental health policies and procedures we can promote a safe and stable environment for students affected both directly, and indirectly by mental ill health.

Scope

This document describes the school's approach to promoting positive mental health and wellbeing. This policy is intended as guidance for all staff including non-teaching staff and governors.

This policy should be read in conjunction with our Safeguarding, Child Protection and Early Help and Supporting Pupils with Medical Conditions Policies in cases where a pupil's mental health overlaps with or is linked to a medical issue and the SEND policy where a pupil has an identified special educational need.

The Policy Aims to:

- Promote positive mental health in all staff and pupils
- Increase understanding and awareness of common mental health issues
- Alert staff to early warning signs of mental ill health
- Provide support to staff working with young people with mental health issues
- Provide support to pupils suffering mental ill health and their peers and parents/carers

Lead Members of Staff

Whilst all staff have a responsibility to promote the mental health of pupils. Staff with a specific, relevant remit include:

- Steve Hardaker designated child protection / safeguarding officer
- Steve Hardaker mental health lead/champion
- Kate Vize lead first aider
- Laura Bentley Inclusion Leader
- Lorraine Derbyshire mental health champion/CPD lead
- Heather Beechey- PSHE lead

Any member of staff who is concerned about the mental health or wellbeing of a pupil should speak to the mental health lead in the first instance. If there is a fear that the pupil is in danger of immediate harm then the normal child protection procedures should be followed with an immediate referral to the designated child protection office of staff or the headteacher. If the pupil presents a medical emergency then the normal procedures for medical emergencies should be followed, including alerting the first aid staff and contacting the emergency services if necessary.

Where a referral to CAMHS is appropriate, this will be led and managed by Steve hardaker, mental health lead or Alison Egan Inclusion Leader. Guidance about referring to CAMHS is provided in Appendix F.

Individual Health Care Plans

It is helpful to draw up an individual care plan for pupils causing concern or who receive a diagnosis pertaining to their mental health. This should be drawn up involving the pupil, the parents and relevant health professionals. This can include:

- Details of a pupil's condition
- Special requirements and precautions

- Medication and any side effects
- What to do, and who to contact in an emergency
- The role the school can play

Teaching about Mental Health

The skills, knowledge and understanding needed by our pupils to keep themselves and others physically and mentally healthy and safe are included as part of our developmental PSHE curriculum.

The specific content of lessons will be determined by the specific needs of the cohort we're teaching but there will always be an emphasis on enabling pupils to develop the skills, knowledge, understanding, language and confidence to seek help, as needed, for themselves or others.

We will ensure that we teach mental health and emotional wellbeing issues in a safe and sensitive manner which helps rather than harms.

Signposting

We will ensure that staff, pupils and parents are aware of sources of support within school and in the local community. What support is available within our school and local community, who it is aimed at and how to access it is outlined in Appendix D.

We will display relevant sources of support in communal areas such as common rooms and toilets and will regularly highlight sources of support to students within relevant parts of the curriculum. Whenever we highlight sources of support, we will increase the chance of student help-seeking by ensuring pupils understand:

- What help is available
- Who it is aimed at
- How to access it
- Why to access it
- What is likely to happen next

Warning Signs

School staff may become aware of warning signs which indicate a pupil is experiencing mental health or emotional wellbeing issues. These warning signs should **always** be taken seriously and staff observing any of these warning signs should communicate their concerns with Steve Hardaker, our mental health and emotional wellbeing lead.

Possible warning signs include:

- Physical signs of harm that are repeated or appear non-accidental
- Changes in eating / sleeping habits
- Increased isolation from friends or family, becoming socially withdrawn
- Changes in activity and mood
- Lowering of academic achievement
- Talking or joking about self-harm or suicide
- Abusing drugs or alcohol
- Expressing feelings of failure, uselessness or loss of hope
- Changes in clothing e.g. long sleeves in warm weather
- Secretive behaviour

- Refusal to take part in PE or getting changed secretively
- Lateness to or absence from school
- Repeated physical pain or nausea with no evident cause
- An increase in lateness or absenteeism

Managing disclosures

A pupil may choose to disclose concerns about themselves or a friend to any member of staff so all staff need to know how to respond appropriately to a disclosure.

If a pupil chooses to disclose concerns about their own mental health or that of a friend to a member of staff, the member of staff's response should always be calm, supportive and non-judgemental.

Staff should listen, rather than advise and our first thoughts should be of the pupil's emotional and physical safety rather than of exploring 'Why?' For more information about how to handle mental health disclosures sensitively see appendix E.

All disclosures should be recorded in writing and recorded in the confidential safeguarding file. This written record should include:

- Date
- The name of the member of staff to whom the disclosure was made
- Main points from the conversation
- Agreed next steps

This information should be shared with the mental health lead, Steve Hardaker who will store the record appropriately and offer support and advice about next steps. See appendix F for guidance about making a referral to CAMHS.

Confidentiality

We should be honest with regards to the issue of confidentiality. If it is necessary for us to pass our concerns about a pupil on then we should discuss with the pupil:

- Who we are going to talk to
- What we are going to tell them
- Why we need to tell them

We should never share information about a pupil without first telling them. Ideally we would receive their consent, though there are certain situations when information must always be shared with another member of staff and / or a parent.

It is always advisable to share disclosures with a colleague, usually the mental health lead, Steve Hardaker this helps to safeguard our own emotional wellbeing as we are no longer solely responsible for the pupil, it ensures continuity of care in our absence and it provides an extra source of ideas and support. We should explain this to the pupil and discuss with them who it would be most appropriate and helpful to share this information with. Parents must always be informed.

If a child gives us reason to believe that there may be underlying child protection issues, parents should not be informed, but the Designated Safeguarding Lead or Deputy Desisgnated Safeguarding Lead must be informed immediately.

Working with Parents

Where it is deemed appropriate to inform parents, we need to be sensitive in our approach. Before disclosing to parents we should consider the following questions (on a case by case basis):

- Can the meeting happen face to face? This is preferable.
- Where should the meeting happen? At school, at their home or somewhere neutral?
- Who should be present? Consider parents, the student, other members of staff.
- What are the aims of the meeting?

It can be shocking and upsetting for parents to learn of their child's issues and many may respond with anger, fear or upset during the first conversation. We are accepting of this (within reason) and give the parent time to reflect.

It maybe necessary to highlight further sources of information and signpost parents to where further information can be found. It is possible that parents may find it hard to take much in whilst coming to terms with the news about their child. Sharing sources of further support aimed specifically at parents can also be helpful too e.g. parent helplines and forums.

We will always provide clear means of contacting the school with further questions and consider booking in a follow up meeting or phone call right away as parents often have many questions as they process the information. We aim to finish each meeting with agreed next step and always keep a brief record of the meeting on the child's confidential record.

Working with All Parents

Parents are often very welcoming of support and information from the school about supporting their children's emotional and mental health. In order to support parents we will:

- Highlight sources of information and support about common mental health issues on our school website
- Ensure that all parents are aware of who to talk to, and how to get about this, if they have concerns about their own child or a friend of their child
- Make our mental health policy easily accessible to parents
- Share ideas about how parents can support positive mental health in their children through our regular information evenings
- Keep parents informed about the mental health topics their children are learning about in PSHE and share ideas for extending and exploring this learning at home

Supporting Peers

When a pupil is suffering from mental health issues, it can be a difficult time for their friends. Friends often want to support but do not know how. In the case of self-harm or eating disorders, it is possible that friends may learn unhealthy coping mechanisms from each other. In order to keep peers safe, we will consider on a case by case basis which friends may need additional support. Support will be provided either in one to one or group settings and will be guided by conversations by the student who is suffering and their parents with whom we will discuss:

- What it is helpful for friends to know and what they should not be told
- How friends can best support
- Things friends should avoid doing / saying which may inadvertently cause upset
- Warning signs that their friend help (e.g. signs of relapse)

Additionally, we will want to highlight with peers:

Where and how to access support for themselves

- Safe sources of further information about their friend's condition
- Healthy ways of coping with the difficult emotions they may be feeling

Training

As a minimum, all staff will receive regular training about recognising and responding to mental health issues as part of their regular safeguarding training in order to enable them to keep students safe.

We will host relevant information on our virtual learning environment for staff who wish to learn more about mental health. The <u>MindEd learning portal</u>¹ provides free online training suitable for staff wishing to know more about a specific issue.

Training opportunities for staff who require more in depth knowledge will be considered as part of our performance management process and additional CPD will be supported throughout the year where it becomes appropriate due developing situations with one or more students.

Where the need to do so becomes evident, we will host twilight training sessions for all staff to promote learning or understanding about specific issues related to mental health.

Suggestions for individual, group or whole school CPD should be discussed with Lorraine Derbyshire, our CPD Coordinator who can also highlight sources of relevant training and support for individuals as needed.

The Greater Manchester Schhols Mental Health Pilot has provided funded training to several members of staff and pupils.

¹ www.minded.org.uk

Appendix A: Further information and sources of support about common mental health issues

Prevalence of Mental Health and Emotional Wellbeing Issues²

- 1 in 10 children and young people aged 5 16 suffer from a diagnosable mental health disorder that is around three children in every class.
- Between 1 in every 12 and 1 in 15 children and young people deliberately self-harm.
- There has been a big increase in the number of young people being admitted to hospital because of self harm. Over the last ten years this figure has increased by 68%.
- More than half of all adults with mental health problems were diagnosed in childhood. Less than half were treated appropriately at the time.
- Nearly 80,000 children and young people suffer from severe depression.
- The number of young people aged 15-16 with depression nearly doubled between the 1980s and the 2000s.
- Over 8,000 children aged under 10 years old suffer from severe depression.
- 3.3% or about 290,000 children and young people have an anxiety disorder.
- 72% of children in care have behavioural or emotional problems these are some of the most vulnerable people in our society.

Below, we have sign-posted information and guidance about the issues most commonly seen in school-aged children. The links will take you through to the most relevant page of the listed website. Some pages are aimed primarily at parents but they are listed here because we think they are useful for school staff too.

Support on all of these issues can be accessed via <u>Young Minds</u> (www.youngminds.org.uk), <u>Mind</u> (www.mind.org.uk) and (for e-learning opportunities)<u>Minded</u> (www.minded.org.uk).

Self-harm

Self-harm describes any behaviour where a young person causes harm to themselves in order to cope with thoughts, feelings or experiences they are not able to manage in any other way. It most frequently takes the form of cutting, burning or non-lethal overdoses in adolescents, while younger children and young people with special needs are more likely to pick or scratch at wounds, pull out their hair or bang or bruise themselves.

Online support

<u>SelfHarm.co.uk</u>: www.selfharm.co.uk <u>National Self-Harm Network</u>: www.nshn.co.uk

Books

Pooky Knightsmith (2015) *Self-Harm and Eating Disorders in Schools: A Guide to Whole School Support and Practical Strategies.* London: Jessica Kingsley Publishers

Keith Hawton and Karen Rodham (2006) By Their Own Young Hand: Deliberate Self-harm and Suicidal Ideas in Adolescents. London: Jessica Kingsley Publishers

² Source: <u>Young Minds</u>

Carol Fitzpatrick (2012) A Short Introduction to Understanding and Supporting Children and Young People Who Self-Harm. London: Jessica Kingsley Publishers

Depression

Ups and downs are a normal part of life for all of us, but for someone who is suffering from depression these ups and downs may be more extreme. Feelings of failure, hopelessness, numbness or sadness may invade their day-to-day life over an extended period of weeks or months, and have a significant impact on their behaviour and ability and motivation to engage in day-to-day activities.

Online support

Depression Alliance: www.depressionalliance.org/information/what-depression

Books

Christopher Dowrick and Susan Martin (2015) *Can I Tell you about Depression?: A guide for friends, family and professionals.* London: Jessica Kingsley Publishers

Anxiety, panic attacks and phobias

Anxiety can take many forms in children and young people, and it is something that each of us experiences at low levels as part of normal life. When thoughts of anxiety, fear or panic are repeatedly present over several weeks or months and/or they are beginning to impact on a young person's ability to access or enjoy day-to-day life, intervention is needed.

Online support

Anxiety UK: www.anxietyuk.org.uk

Books

Lucy Willetts and Polly Waite (2014) *Can I Tell you about Anxiety?: A guide for friends, family and professionals.* London: Jessica Kingsley Publishers

Carol Fitzpatrick (2015) A Short Introduction to Helping Young People Manage Anxiety. London: Jessica Kingsley Publishers

Obsessions and compulsions

Obsessions describe intrusive thoughts or feelings that enter our minds which are disturbing or upsetting; compulsions are the behaviours we carry out in order to manage those thoughts or feelings. For example, a young person may be constantly worried that their house will burn down if they don't turn off all switches before leaving the house. They may respond to these thoughts by repeatedly checking switches, perhaps returning home several times to do so. Obsessive compulsive disorder (OCD) can take many forms – it is not just about cleaning and checking.

Online support

OCD UK: www.ocduk.org/ocd

Books

Amita Jassi and Sarah Hull (2013) Can I Tell you about OCD?: A guide for friends, family and professionals. London: Jessica Kingsley Publishers

Susan Conners (2011) The Tourette Syndrome & OCD Checklist: A practical reference for parents and teachers. San Francisco: Jossey-Bass

Suicidal feelings

Young people may experience complicated thoughts and feelings about wanting to end their own lives. Some young people never act on these feelings though they may openly discuss and explore them, while other young people die suddenly from suicide apparently out of the blue.

Online support

Prevention of young suicide UK - PAPYRUS: www.papyrus-uk.org

<u>On the edge: ChildLine spotlight report on suicide</u>: www.nspcc.org.uk/preventingabuse/research-and-resources/on-the-edge-childline-spotlight/

Books

Keith Hawton and Karen Rodham (2006) By Their Own Young Hand: Deliberate Self-harm and Suicidal Ideas in Adolescents. London: Jessica Kingsley Publishers

Terri A.Erbacher, Jonathan B. Singer and Scott Poland (2015) *Suicide in Schools: A Practitioner's Guide to Multi-level Prevention, Assessment, Intervention, and Postvention.* New York: Routledge

Eating problems

Food, weight and shape may be used as a way of coping with, or communicating about, difficult thoughts, feelings and behaviours that a young person experiences day to day. Some young people develop eating disorders such as anorexia (where food intake is restricted), binge eating disorder and bulimia nervosa (a cycle of bingeing and purging). Other young people, particularly those of primary or preschool age, may develop problematic behaviours around food including refusing to eat in certain situations or with certain people. This can be a way of communicating messages the child does not have the words to convey.

Online support

Beat - the eating disorders charity: www.b-eat.co.uk/about-eating-disorders

Eating Difficulties in Younger Children and when to worry: www.inourhands.com/eatingdifficulties-in-younger-children

Books

Bryan Lask and Lucy Watson (2014) Can I tell you about Eating Disorders?: A Guide for Friends, Family and Professionals. London: Jessica Kingsley Publishers

Pooky Knightsmith (2015) Self-Harm and Eating Disorders in Schools: A Guide to Whole School Support and Practical Strategies. London: Jessica Kingsley Publishers

Pooky Knightsmith (2012) Eating Disorders Pocketbook. Teachers' Pocketbooks

Appendix B: Guidance and advice documents

<u>Mental health and behaviour in schools</u> - departmental advice for school staff. Department for Education (2014)

<u>https://www.gov.uk/government/publications/counselling-in-schools</u> - departmental advice for school staff and counsellors. Department for Education (2015)

https://www.pshe-association.org.uk/curriculum-and-resources/resources/guidance-preparing-teachabout-mental-health-and (2019). PSHE Association. Funded by the Department for Education (2015)

<u>https://www.gov.uk/government/publications/keeping-children-safe-in-education--2</u> - statutory guidance for schools and colleges. Department for Education (2018)

https://www.gov.uk/government/publications/supporting-pupils-at-school-with-medical-conditions--3 - statutory guidance for governing bodies of maintained schools and proprietors of academies in England. Department for Education (2014)

<u>Future in mind – promoting, protecting and improving our children and young people's mental health</u> <u>and wellbeing</u> - a report produced by the Children and Young People's Mental Health and Wellbeing Taskforce to examine how to improve mental health services for children and young people. Department of Health (2015)

https://www.nice.org.uk/guidance/ph12

https://www.mentalhealth.org.nz/assets/ResourceFinder/What-works-in-promoting-social-andemotional-wellbeing-in-schools-2015.pdf - Advice for schools and framework document written by Professor Katherine Weare. National Children's Bureau (2015) https://mindfulnessinschools.org/ -Training and support https://www.beingwellagenda.org/ - Resources and ideas- ten themes https://youngminds.org.uk/- Dealing with safeguarding, bullying and mental health issues Y5/6

https://www.minded.org.uk/ - Online training

<u>https://mindedforfamilies.org.uk/</u> - Useful resources for children, parents and staff <u>https://www.mindful.org/meditation/mindfulness-getting-started/</u> - types of meditation <u>https://positivepsychologyprogram.com/mindfulness-exercises-techniques-activities/</u> mindfulness techniques

Appendix C: Data Sources

<u>https://www.annafreud.org/media/4612/mwb-toolki-final-draft-4.pdf</u> - collates and analyses a wide range of publically available data on risk, prevalence and detail (including cost data) on those services that support children with, or vulnerable to, mental illness. It enables benchmarking of data between areas

<u>https://www.basw.co.uk/system/files/resources/basw_102752-7_0.pdf</u> - provides access to resources relating to the commissioning and delivery of health services for school children and young people and its associated good practice, including the new service offer for school nursing

<u>Health behaviour of school age children</u> is an international cross-sectional study that takes place in 43 countries and is concerned with the determinants of young people's health and wellbeing.

Appendix D: Sources or support at school and in the local community

School Based and Local Support

School Mental Health and Well Being Team Targeted Educational Support Services (TESS) for behaviour support Wigan Family Welfare Counselling Service Place 2Be Counselling Service CAMHS Early Help Classroom Mindfulness Resources School Nurse Young Addaction Wigan Social Services

Appendix E: Talking to pupils when they make mental health disclosures

The advice below is from pupil themselves, in their own words, together with some additional ideas to help you in initial conversations with pupils when they disclose mental health concerns. This advice is alongside relevant school policies on pastoral care and child protection and discussed with relevant colleagues as appropriate. Both pupils and staff use the agreed approach ALGEE approach to dealing with concerns:

- A = Approach (Have a conversation and be sensitive)
- L = Listen (Don't interrupt, let the other person speak and don't judge)
- G = Give Support (Treat with respect and give practical help)
- E = Encourage (To speak to a staff member)
- E = Encourage (To speak to family/friends and other agencies/helplines)

Focus on listening

"She listened, and I mean REALLY listened. She didn't interrupt me or ask me to explain myself or anything, she just let me talk and talk and talk. I had been unsure about talking to anyone but I knew quite quickly that I'd chosen the right person to talk to and that it would be a turning point."

If a pupil has come to you, it's because they trust you and feel a need to share their difficulties with someone. Let them talk. Ask occasional open questions if you need to in order to encourage them to keep exploring their feelings and opening up to you. Just letting them pour out what they're thinking will make a huge difference and marks a huge first step in recovery. Up until now they may not have admitted even to themselves that there is a problem.

Don't talk too much

"Sometimes it's hard to explain what's going on in my head – it doesn't make a lot of sense and I've kind of gotten used to keeping myself to myself. But just 'cos I'm struggling to find the right words doesn't mean you should help me. Just keep quiet, I'll get there in the end."

The pupil should be talking at least three quarters of the time. If that's not the case then you need to redress the balance. You are here to listen, not to talk. Sometimes the conversation may lapse into silence. Try not to give in to the urge to fill the gap, but rather wait until the pupil does so. This can often lead to them exploring their feelings more deeply. Of course, you should interject occasionally, perhaps with questions to the pupil to explore certain topics they've touched on more deeply, or to show that you understand and are supportive. Don't feel an urge to over-analyse the situation or try to offer answers. This all comes later. For now your role is simply one of supportive listener. So make sure you're listening!

Don't pretend to understand

"I think that all teachers got taught on some course somewhere to say 'I understand how that must feel' the moment you open up. YOU DON'T – don't even pretend to, it's not helpful, it's insulting."

The concept of a mental health difficulty such as an eating disorder or obsessive compulsive disorder (OCD) can seem completely alien if you've never experienced these difficulties first hand. You may find yourself wondering why on earth someone would do these things to themselves, but don't explore those feelings with the sufferer. Instead listen hard to what they're saying and encourage them to talk and you'll slowly start to understand what steps they might be ready to take in order to start making some changes.

Don't be afraid to make eye contact

"She was so disgusted by what I told her that she couldn't bear to look at me."

It's important to try to maintain a natural level of eye contact (even if you have to think very hard about doing so and it doesn't feel natural to you at all). If you make too much eye contact, the student may interpret this as you staring at them. They may think that you are horrified about what they are saying or think they are a 'freak'. On the other hand, if you don't make eye contact at all then a student may interpret this as you being disgusted by them – to the extent that you can't bring yourself to look at them. Making an effort to maintain natural eye contact will convey a very positive message to the pupil.

Offer support

"I was worried how she'd react, but my Mum just listened then said 'How can I support you?' – no one had asked me that before and it made me realise that she cared. Between us we thought of some really practical things she could do to help me stop selfharming."

Never leave this kind of conversation without agreeing next steps. These will be informed by your conversations with appropriate colleagues and the schools' policies on such issues. Whatever happens, you should have some form of next steps to carry out after the conversation because this will help the student to realise that you're working with them to move things forward.

Acknowledge how hard it is to discuss these issues

"Talking about my bingeing for the first time was the hardest thing I ever did. When I was done talking, my teacher looked me in the eye and said 'That must have been really tough' – he was right, it was, but it meant so much that he realised what a big deal it was for me."

It can take a young person weeks or even months to admit they have a problem to themselves, let alone share that with anyone else. If a pupil chooses to confide in you, you should feel proud and privileged that they have such a high level of trust in you. Acknowledging both how brave they have been, and how glad you are they chose to speak to you, conveys positive messages of support to the pupil.

Don't assume that an apparently negative response is actually a negative response

"The anorexic voice in my head was telling me to push help away so I was saying no. But there was a tiny part of me that wanted to get better. I just couldn't say it out loud or else I'd have to punish myself."

Despite the fact that a pupil has confided in you, and may even have expressed a desire to get on top of their illness, that doesn't mean they'll readily accept help. The illness may ensure they resist any form of help for as long as they possibly can. Don't be offended or upset if your offers of help are met with anger, indifference or insolence, it's the illness talking, not the student.

Never break your promises

"Whatever you say you'll do you have to do or else the trust we've built in you will be smashed to smithereens. And never lie. Just be honest. If you're going to tell someone just be upfront about it, we can handle that, what we can't handle is having our trust broken."

Above all else, a pupil wants to know they can trust you. That means if they want you to keep their issues confidential and you can't then you must be honest. Explain that, whilst you can't keep it a secret, you can ensure that it is handled within the school's policy of confidentiality and that only those who need to know about it in order to help will know about the situation. You can also be honest about the fact you don't have all the answers or aren't exactly sure what will happen next. Consider yourself the pupil's ally rather than their saviour and think about which next steps you can take together, always ensuring you follow relevant policies and consult appropriate colleagues.

Appendix F: What makes a good CAMHS referral?

Before making the referral, have a clear outcome in mind, what do you want CAMHS to do? You might be looking for advice, strategies, support or a diagnosis for instance.

You must also be able to provide evidence to CAMHS about what intervention and support has been offered to the pupil by the school and the impact of this. CAMHS will always ask 'What have you tried?' so be prepared to supply relevant evidence, reports and records.

General considerations

- Have you met with the parent(s)/carer(s) and the referred child/children?
- Has the referral to CAMHS been discussed with a parent / carer and the referred pupil?
- Has the pupil given consent for the referral?
- Has a parent / carer given consent for the referral?
- What are the parent/carer pupil's attitudes to the referral?

Basic information

- Is there a child protection plan in place?
- Is there and early help open?
- Is the child looked after?
- name and date of birth of referred child/children
- address and telephone number
- who has parental responsibility?
- surnames if different to child's
- GP details
- What is the ethnicity of the pupil / family.
- Will an interpreter be needed?
- Are there other agencies involved?

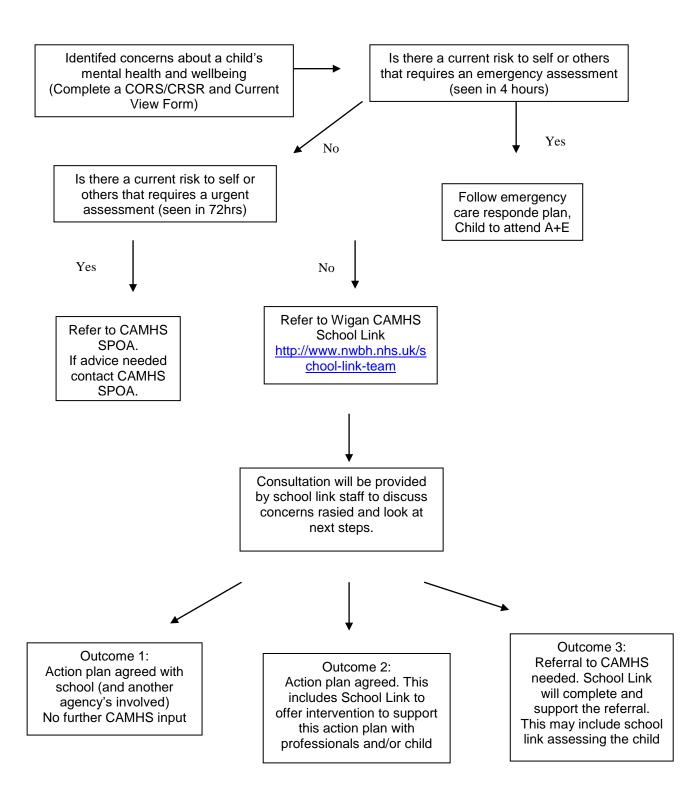
Reason for referral

- What are the specific difficulties that you want CAMHS to address?
- How long has this been a problem and why is the family seeking help now?
- Is the problem situation-specific or more generalised?
- Your understanding of the problem/issues involved.

Further helpful information

- Who else is living at home and details of separated parents if appropriate?
- Name of school
- Who else has been or is professionally involved and in what capacity?
- Has there been any previous contact with CAMHS?
- Has there been any previous contact with social services?
- Details of any known protective factors
- Any relevant history i.e. family, life events and/or developmental factors
- Are there any recent changes in the pupil's or family's life?
- Are there any known risks, to self, to others or to professionals?
- Is there a history of developmental delay e.g. speech and language delay
- Are there any symptoms of ADHD/ASD and if so have you talked to the Educational psychologist?

Could we show you have to use current view and combine that with a process.



IMPORTANT!

By downloading this file you have indicated your complete agreement and willingness to abide by the terms of the ORS, SRS, CORS, CSRS, YCORS/SRS, GSRS, GCSRS, LASS and Oral Versions Binding License Agreement 1. <u>Licensee</u>: By signing below, you are hereby licensed by PCOMS International, Inc (hereafter PCOMS) to use the ORS, SRS, CORS, CSRS, YCORS/SRS,GSRS, GCSRS, LASS and Oral Versions (hereafter the measures) for your individual use only. Any use of these measures by an agency, group practice, clinic, managed behavioral care organization, or government requires separate application for a group license and payment of appropriate fees. <u>Click here to apply for or obtain information regarding a group license</u>.

2. ORS, SRS, CORS, CSRS, YCORS/SRS, GSRS, GCSRS, LASS and Oral Versions : The measures mean any and all paper and pencil or electronic versions of the outcome and process measures, progress and process tracking systems, outcome and process screening, and outcome and process prognosis measurement.

3. <u>License:</u> Subject to the terms and conditions of this agreement, PCOMS grants to the licensee a license to use the measures in connection with the licensee's bona fide health care practice. The administration and scoring manual, and any and all electronic versions or scoring products associated with the measures may NOT be copied, transmitted, or distributed by the licensee. Paper and pencil versions of the measures may be copied for use in connection with the licensee's bona fide health care practice.

4. <u>Modifications</u>: The licensee may NOT modify, translate into other languages, change the context, wording, or organization of the measures or create any derivative work based on them. The licensee may put the measures into other written, non-electronic, non-computerized, non-automated formats provided that the content, wording, or organization are not modified or changed. The licensee may modify the item line length so that each prints out 10 cm.

5. <u>Copies, Notices, and Credits</u>: Any and all copies of the measures made by the licensee must include the copyright notice, trademarks, and other notices and credits on measures. Such notices may not be deleted, omitted, obscured or changed by the licensee. Since you are obtaining the license for individual use only, you may NOT distribute copies of the measures.

6. <u>Use, distribution, and Changes</u>: The measures may only be used and distributed by the licensee in connection with licensee's bona fide health care practice and may not be used or distributed for any other purpose.

7. **Responsibility**: Before using or relying on the measures, it is the responsibility of the licensee to read and understand the <u>ORS and SRS</u> <u>Administration and Scoring Manual</u>. It is also the responsibility of the licensee to ascertain their suitability for any and all uses made by the licensee. The measures are not diagnostic tools sand should not be used as such. The measures are not substitutes for an independent professional evaluation. Any and all reliance on the measures by the licensee is at the licensee's sole risk and is the licensee's sole responsibility. Licensee indemnifies PCOMS and it's officers, directors, employees, representatives, and authors of the measures against, and hold them harmless from, any and all claims and law suits arising from or relating to any use of or reliance on the measures and related products provided by PCOMS. This obligation to indemnify and hold harmless includes a promise to pay any and all judgments, damages, attorney's fees, costs and expenses arising from any such claim or lawsuit.

8. <u>Disclaimer</u>: Licensee accepts the measures and associated products "as is" without any warranty of any kind. PCOMS disclaims any and all implied warranties, including implied warranties of merchantability, fitness for a particular purpose, and non-infringement. PCOMS does not warrant that the measures are without error or defect. PCOMS shall not be liable for any consequential, indirect, special, incidental or punitive damages. The aggregate liability of PCOMS for any and all causes of action (including those based on contract, warranty, tort, negligence, strict liability, fraud, malpractice, or otherwise) shall not exceed the fee paid by the licensee to PCOMS. This license agreement, and sections 7 and 8 in particular, define a mutually agreed upon allocation of risk. The fee reflects such allocation of risk.

9. <u>Construction</u>: The language used in this agreement is the language chosen by the parties to express their mutual intent, and no rule of strict construction shall be applied against any party.

10. Entire agreement: This agreement is the entire agreement of the parties relating to the measures.

11. <u>Governing Law</u>: This agreement is made and entered into in the State of Florida and shall be governed by the laws of the State of Florida. In the event of any litigation or arbitration between the parties, such litigation or arbitration shall be conducted in Florida and the parties hereby agree and submit to such jurisdiction and venue.

12. <u>Modification</u>: This agreement may not be modified or amended.

13. <u>Transferability</u>: This agreement may not be transferred, bartered, loaned, assigned, leased, or sold by the licensee.

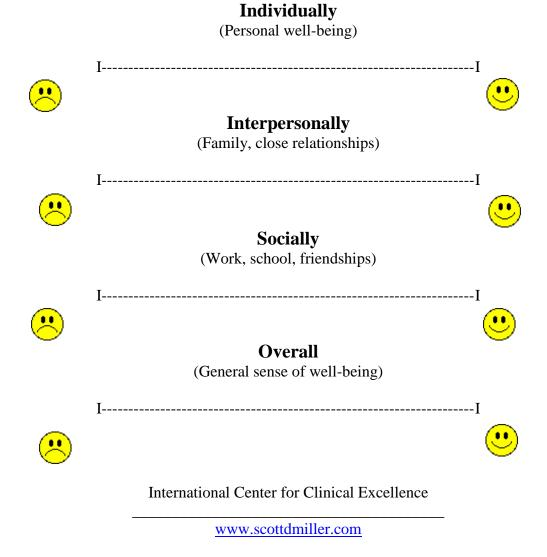
14. <u>Violations</u>: Violations of any provision or stipulation of this agreement will result in immediate revocation of this license. Punitive damages may be assessed.

Outcome Rating Scale (ORS)

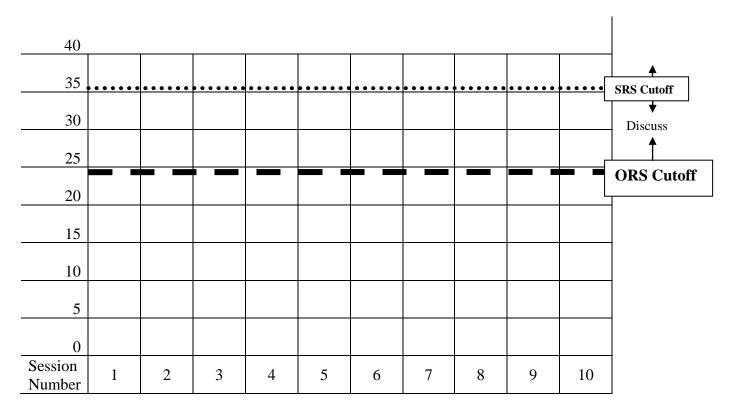
NameAge (Yrs):	Gender	
Session # Date:		
Who is filling out this form? Please check one:	Self	Other
If other, what is your relationship to this person?		

Looking back over the last week, including today, help us understand how you have been feeling by rating how well you have been doing in the following areas of your life, where marks to the left represent low levels and marks to the right indicate high levels. *If you are filling out this form for another person, please fill out according to how you think he or she is doing*.

ATTENTION CLINICIAN: TO INSURE SCORING ACCURACY PRINT OUT THE MEASURE TO INSURE THE ITEM LINES ARE 10 CM IN LENGTH. ALTER THE FORM UNTIL THE LINES PRINT THE CORRECT LENGTH. THEN ERASE THIS MESSAGE.



© 2000, Scott D. Miller and Barry L. Duncan



Session Rating Scale (SRS V.3.0)

Name	Age (Yrs):
ID#	Gender:
Session # Date:	

Please rate today's session by placing a mark on the line nearest to the description that best fits your experience.

Relationship

I did not feel heard, understood, and respected.		I felt heard, understood, and respected.
	Goals and Topics	
We did <i>not</i> work on or talk about what I wanted to work on and talk about.		 We worked on and talked about what I wanted to work on and talk about.
	Approach or Method	
The therapist's approach is not a good fit for me.		The therapist's approach is a good fit for me.
	Overall	
There was something missing in the session today.		Overall, today's _ session was right for me.

International Center for Clinical Excellence

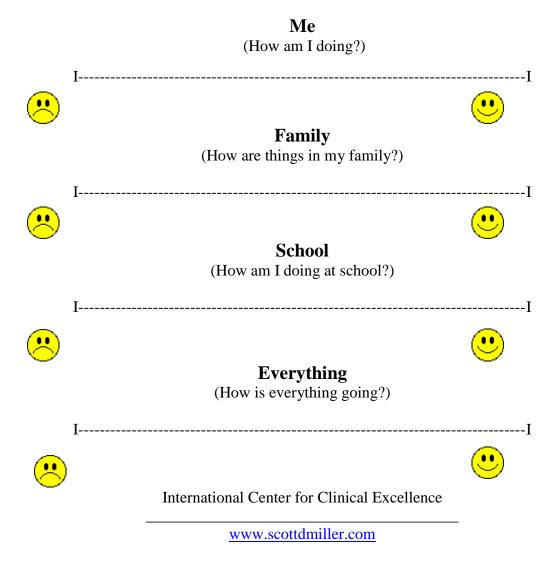
www.scottdmiller.com

© 2002, Scott D. Miller, Barry L. Duncan, & Lynn Johnson

Child Outcome Rating Scale (CORS)

NameAge (Yrs):	_
Gender:	
Session # Date:	_
Who is filling out this form? Please check one:	Child Caretaker
If caretaker, what is your relationship to this child?	?
• •	

How are you doing? How are things going in your life? Please make a mark on the scale to let us know. The closer to the smiley face, the better things are. The closer to the frowny face, things are not so good. *If you are a caretaker filling out this form, please fill out according to how you think the child is doing.*

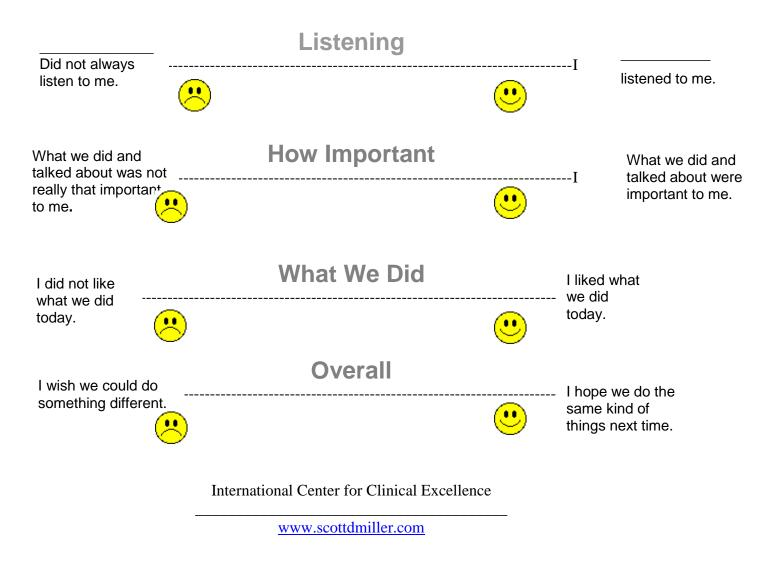


© 2003, Barry L. Duncan, Scott D. Miller, & Jacqueline A. Sparks

Child Session Rating Scale (CSRS)

Name	Age (Yrs):
Gender:	
Session # Date:	

How was our time together today? Please put a mark on the lines below to let us know how you feel.




© 2003, Barry L. Duncan, Scott D. Miller, Jacqueline A. Sparks

Young Child Outcome Rating Scale (YCORS)

Name		Age (Yrs):
Gender:		
Session #	Date:	

Choose one of the faces that shows how things are going for you. Or, you can draw one below that is just right for you.




www.scottdmiller.com	
© 2003, Barry L. Duncan, Scott D. Miller, Andy Huggins, and Jacqueline A. Spart	ks

Young Child Session Rating Scale (YCSRS)

N.	
Name	Age (Yrs):
Gender:	_
Session # Date:	

Choose one of the faces that shows how it was for you to be here today. Or, you can draw one below that is just right for you.



International Center for Clinical Excellence

www.scottdmiller.com © 2003, Barry L. Duncan, Scott D. Miller, Andy Huggins, & Jacqueline Sparks



MUSIC SCHOOL CONTRACTOR	Healthy Schools	LLG Schools Portnership	(msis)		C) NVISTOR CE 250/LE	Q	GOLD	Sainsbury's	to constraints for the second
-------------------------	-----------------	----------------------------	--------	--	-------------------------	---	------	-------------	---